







Wheel:

WTPU 1503 2000



Technical data

Diameter		150 mm
Wheel width		45 mm
Hub length		60 mm
Wheel axle diameter		20 mm
Load capacity		500 kg
Weight		0.7 kg

Wheel

Polyamide wheel with polyurethane tyre
(Shore A 96) and roller bearing