

Swivel castor with total brake mounted behind:









**AV06QRP125TLTP13 (AVANT)**

On request

**MedCaster**



## Technical data

Diameter		150 mm
Tread width		32 mm
Height		195 mm
Offset		45 mm
Top plate dimensions		95x70 mm
Top plate hole diameter		8 mm
Dist. between holes		75x45/72x52 mm
Load capacity		100 kg

## Technical description

plastic castor with sealed precision ball bearings in swivel section

maintenance-free construction

on request with grey total brake pedal available

